l zgidwani

Dynamic Budgets User Guide for Manage OrgUnits	EVENCE User Guide for Manage OrgUnits
Add OrgUnits, Manage OrgUnits: Module Purpose During Client Configuration, the client's OrgUnits or Depts need to be added to Dynamic Budgets to make them available for budgeting and reporting purposes. They are managed in the Manage OrgUnits tab.	EUDGETS Add OrgUnits, Manag <u>Purpose:</u> During Client Configuration, which are typically called departments need to be added to Dynamic Budgets for budgeting and reporting purposes. Manage OrgUnits tab.

iorad

UG-Manage OrgUnits

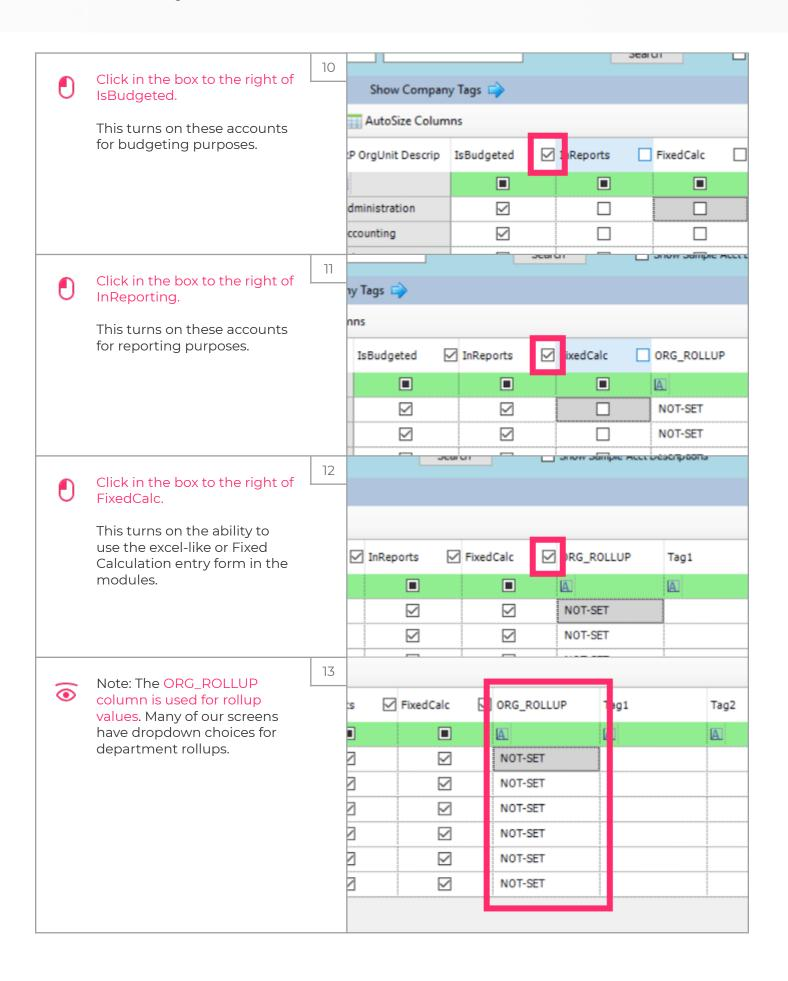
zgidwani

O	Click on System Management.	3 Tools System Management					
Ð	Click on OrgUnits, Manage OrgUnits.	4 Companies					
		OrgUnits Image: Charlot Accounts Image: OrgUnits Image: Objects Image: Objects Image: Objects Image: Objects					
		Accounts •					
O	Click on <mark>Search</mark> .	5					
		Search Show Sample Act					
		าทร					
	Note: If there are descriptions	6 rt to Excel 📆 Print to PDF 📷 AutoSize Columns					
$\overline{\odot}$	in the ERP OrgUnit Descrip column, we can copy those	UNI / Description ERP OrgUnit Descrip sBudgeted InF					
	descriptions to the Description column.	Administration					
	Please verify if the descriptions	Administration					
	are accurate.	Sales					
		Service/Installation					
		Consulting/Training					
		Purchasing/Receivin					

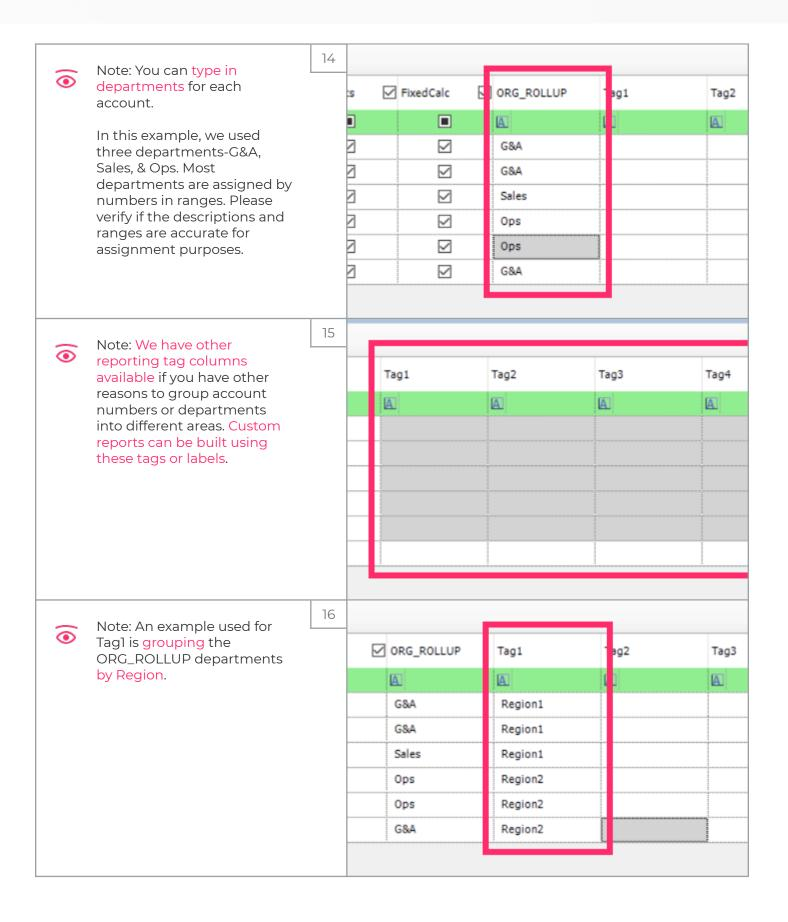
zgidwani

Use Shortcuts: Control C, to copy Control V, to paste OR Right-	7	🗄 🚔 Print 🚯 Export to Excel 🛛 📩 Print to PDF 🔛 AutoSize Columns						
		CompanyDB		ORGUNI T	Description	ERP OrgUnit Descrip	IsBu	
click copy, paste			A	A	A	A		
		►	d123	100	Administration	Administration		
			d123	200	Accounting	Accounting		
			d123	300	Sales	Sales		
			d123	400	Service/Installatio	Service/Installation		
			d123	500	Consulting/Traini	Consulting/Training		
			d123	600	Purchasing/Recei	Purchasing/Receivin		
Note: You can change the	8		Print 💽	Export to E	xcel 🛛 📆 Print to PDF	📺 AutoSize Colun	nns	
 Active rou can change the descriptions in the white Description column by typing 		CompanyDB		ORGUNI , T	Description	RP OrgUnit Descrip	IsBu	
in the cell.			A	A				
		►	d123	100	Administration	Administration		
			d123	200	Accounting	Accounting		
			d123	300	Sales	Sales		
			d123	400	Service/Installatio	Service/Installation		
			d123	500	Consulting/Traini	Consulting/Training		
		d123		600	Purchasing/Recei	Purchasing/Receivin		
Note: You have the ability to	9	9 ze Columns						
 turn on the following 3 columns: 		Desc	rip IsBu	dgeted [InReports	FixedCalc 🗌 C R	G_ROL	
1. IsBudgeted								
2. InReports		ion					DT-SET	
3. FixedCalc							OT-SET	
							DT-SET	
		allatio	on				DT-SET	
		Traini	ng				OT-SET	
		Receivir					DT-SET	

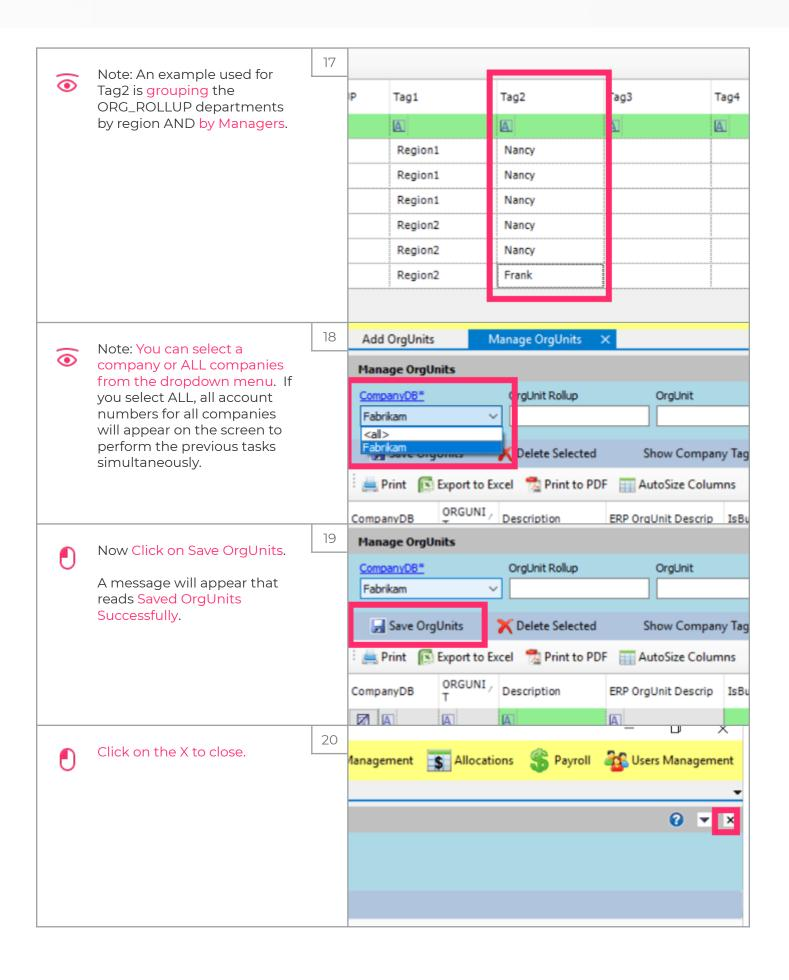
zgidwani



zgidwani



zgidwani



iorad

zgidwani

